HONEYWELL ELSTER MR 25 PN 1

Gas pressure regulator Inlet pressure 1 bar DN 25

Applications:

Pressure reducing for:

- utilisation
- domestic application

Brief information:

The MR 25 PN 1 gas pressure regulators are spring-loaded and fully inlet pressure balanced. The devices have a standard integrated safety shut-off valve offering over pressure slam shut and/or under pressure slam shut and an integrated limited capacity relief valve. They are members of the MR regulator family, which is known for excellent regulation and lock-up behaviour as well as easy maintenance. The MR series is used in industrial or commercial applications and small stations. The regulators are available in flanged and threaded versions.

The units are DVGW approved according to DIN 33822 as well as to Pressure Equipment Directive 97/23/EC (PED).

Registration numbers: NG-4301CL0338 and CE-0085BQ5711

Technical Data:

- Inlet pressure range $p_{\text{\tiny u}}\,24$ mbar to 1 bar
- Design with low pressure cut-off: pu 26 mbar to 1 bar
- Outlet pressure range pds 20 to 300 mbar
- Design with low pressure cut-off pds 22 to 30 mbar (different setting springs necessary)
- Minimum differential pressure $\Delta p_{\text{min}}\,4$ mbar

Omnidirectional installation horizontal/vertical.

Pressure ranges & accuracy classes for outlet pressure & safety devices

F	Regulator		Safety shut-off valve					
Set range	Accuracy class	Lock-up pressure class	Over pressure set range	Over pressure accuracy group	Under pressure set range	Under pressure accuracy group		
mbar	%	%	mbar	%	mbar	%		
P _{ds} 20-30 P _{ds} 30-100 P _{ds} 100-300	AC 10 AC 10 AC 5	SG 30 SG 20 SG 10	p _{dso} 45-470	AG ₀ 10	P _{dsu} 6-13 P _{dsu} 13-150	AGu 30 AGu 10		

Ordering Example:

Gas pressure regulator MR 25 MF with over pressure shut-off valve and integrated low pressure cut-off, flanged connection.

- Inlet pressure to mbar
- Outlet pressure mbar
- Over pressure shut-off set mbar
- Orientation

Design

- MR... Standard design with SSV O (over pressure shut-off valve).
- $MR \dots S \quad \text{Design with SSV O/U (over and under pressure shut-off valve)}.$
- MR ... M Design with low-pressure cut-off & SSV O (over pressure shut-off valve).



Main Features

- Full inlet pressure balanced
- Sizes 25mm
- Inlet pressure resistant up to 16 bar
- Excellent outlet pressure control
- Minimum differential pressure 4 mbar
- Integrated safety shut-off valve (SSV) for over or over and under pressure shut-off
- Sealable test hole
- Operational temperature -20 °C to +60 °C
- Fire safe according to DIN 33822
- Safety diaphragm
- Omnidirectional installation horizontal/ vertical
- Tamper proof screws
- Housing cathodic immersion coated
- Sieve in inlet

Options

- Low pressure cut-off
- Flood resistant

MR 25 PN 1

Inlet Pressure 1 bar, DN25

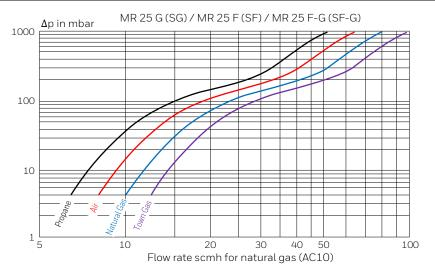
Technical data and dimensions													
	Capacities natural gas (scmh)			Connections			Dimensions (mm)					Weight	
Type	at ∆p 4 mbar	Q _{max} , _{pu min}	Q _{max} , _{pu max}	Line	Flange	Thread	LG	LF	LG/LF	Н	Н1	D	(kg) approx
MR 25 G	10	10	80	DN 25	-	G11/2	140	-	-	284	134	185	3.4
MR 25 F	10	10	80	DN 25	PN 16	-	-	160	-	284	134	185	5.1
MR 25 F-G	10	10	80	DN 25	PN 16	G11/2	-	-	140	284	134	185	3.8

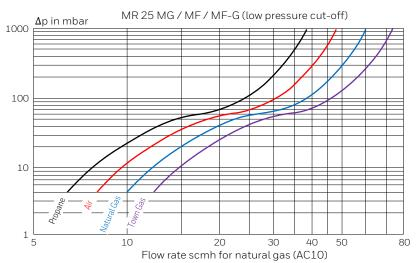
 $Q_{\text{max}, pu \, \text{min}}$ maximum flow rate at minimum differential pressure Δp_{min}

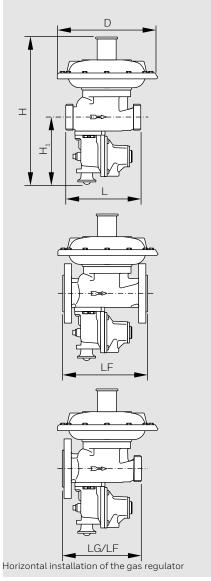
 $Q_{\text{max}, pu \, \text{max}}$ maximum flow rate at maximum differential pressure Δp_{max} Thread ISO 228-1

Flow rates ±20% Flange: EN 1092-2

Maximum Capacity







These regulators are suitable for use with previously filtered, non-corrosive gases.

Your Contacts

www.smartenergy.honeywell.com

Honeywell I Smart Energy

Germany Elster GmbH Steinern St. 19 – 21 55252 Mainz -Kastel T+49 6134 605 0 gas-mainz-se@honeywell.com

